

R520S

Kubota

SPECIFICATIONS

Specifications

	MODEL ROPS/FOPS		2-Post Canopy R520S Cab		
	MAKE & MODEL		Kubota V2203-M-E3		
ENGINE	TYPE		Liquid cooled, 4-Cylinder Diesel		
	HORSEPOWER (SAE J1995 gross)		43.9 @ 2,600 rpm		
	(SAE J1349 net)		41.7 @ 2,600 rpm		
	DISPLACEMENT		134.1 cu. in.		
	TURBOCHARGER		NO		
	E-TVCS		YES		
DIMENSIONAL SPECIFICATIONS	OVERALL HEIGHT	Α	101.6" 106.5"		
	OVERALL LENGTH (w/ Bucket & Weight)	В	184.5"		
	OVERALL WIDTH (w/ out Bucket)	С	69.3"		
	OVERALL OPERATING HEIGHT	D	165.0"		
	HEIGHT TO HINGE PIN	E	10'10.3"		
	DUMP ANGLE FULLY RAISED	F	43°		
	DUMP HEIGHT	G	8'9.2"		
	REACH FULLY RAISED	Н	33.9"		
	DIGGING DEPTH	I	1.8"		
	WHEELBASE	J	76.8"		
	GROUND CLEARANCE	K	12.8"		
	TREAD	L	53.5"		
	ANGLE OF ARTICULATION (Each Way)	M	40°		
	FRAME OSCILLATION (Each Way)	N	8°		
	TIPPING LOAD STRAIGHT (SAE Rating)				
	with Bucket		5,190 lbs.		
LIFTING	with Pallet Forks		3,870 lbs.		
SPECIFICATIONS	TIPPING LOAD FULL TURN (SAE Rating)				
	with Bucket		4,410 lbs.		
	with Pallet Forks		3,250 lbs.		
	OPERATING LOAD				
	with Bucket		2,205 lbs.		
	with Pallet Forks		1,625 lbs.		
	COUNTER WEIGHT / Standard		1,650 lbs.		
	STANDARD BUCKET CAPACITY		.75 cubic yards		
	BUCKET BREAKOUT FORCE		7,425 lbs.		
OPERATIONAL SPECIFICATIONS	LOADER RAISE TIME		4.5 seconds		
	LOADER LOWER TIME		3.6 seconds		
	BUCKET DUMP TIME		1.6 seconds		
	DRAW BAR PULL		5,940 lbs.		
	LOADER CLEARANCE CIRCLE	0	26'2.0"		
	OPERATING WEIGHT		8,980 lbs.		
	STANDARD TIRES		15.5/60-18 8-ply		
	TRANSMISSION		Load Sensing Transmission		
	NUMBER OF SPEEDS		1 Forward/ 1 Reverse		
DRIVE TRAIN &	TRAVEL SPEED		0 to 12.5 mph		
	w / Travel Speed Limiter On		0 to 3.1 mph		
HYDRAULIC PUMP	BRAKES / Service		Enclosed, Self Adjusting Wet Disc		
TT DITAGEIO I OWI	/ Parking		Spring Applied, Hydraulic Released Wet Disc		
	PUMP TYPE AND OUTPUT				
	/ LST		17.8 gpm @ 5,800 psi		
	/ MAIN		14.2 gpm @ 2,990 psi		
	/ CHARGE		4.1 gpm @ 495 psi		
	AUXILIARY HYDRAULIC FLOW		15.4 gpm front and rear		
FLUID	FUEL TANK		14.3 gal.		
REFILL	HYDRAULIC SYSTEM		16.4 gal.		
	HYDRAULIC RESERVOIR		11.1 gal.		

Specifications subject to change without notice. For your safety, ROPS with a seatbelt is strongly recommended by Kubota in almost all applications.

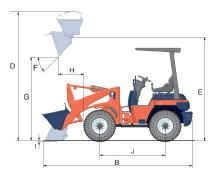


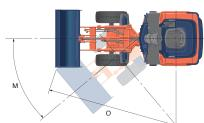
R520S

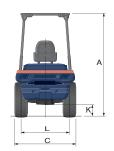
Knpota

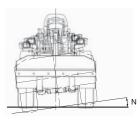
SPECIFICATIONS

DIMENSIONS









BACKHOE SPECIFICATIONS

MODEL	R520S/RBK5009S	
Reach from centerline of swing pivot		145.7"
Overall operating height		126.8"
Loading height		80.3"
Digging depth (2' flat bottom)		107.3"
Digging depth (Maximum)		108.3"
Side shift (Each way)		19.5"
Digging force bucket		4,100 lbs.
Digging force dipperstick cylinder		2,755 lbs.

